

Christopher Fox 0437 194 437

chris.fox@.footprint3d.com

TRURO AND DISTRICT COMMUNITY ASSOCIATION

C/- POST OPFFICE TRURO SA 5356

TRURO OPEN-AIR COMMUNITY HUB

AERIAL VIEW MARKETS AND RAMP

0.1 Date

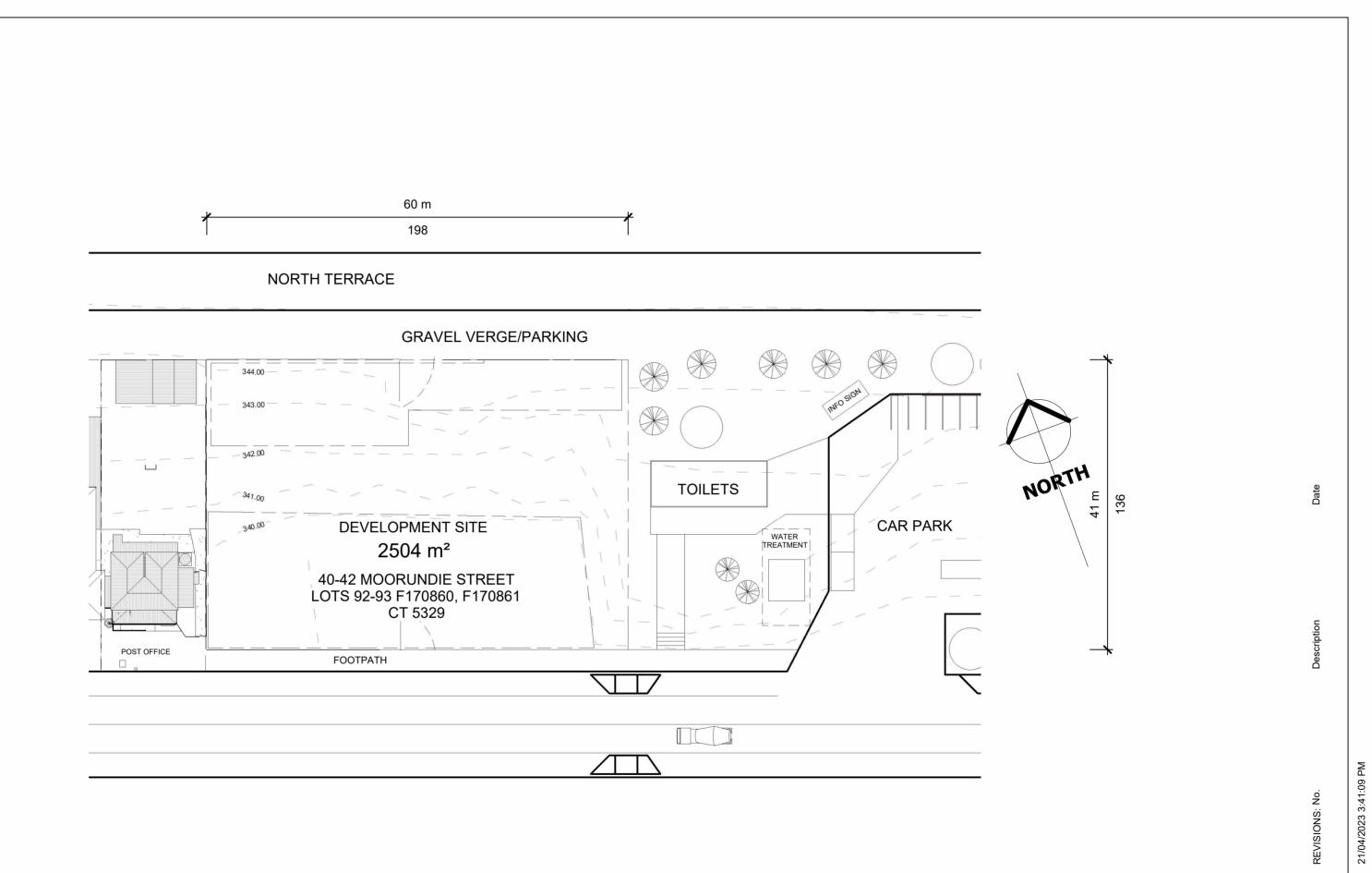
APRIL 2023

1:500 Scale

Status CONCEPT DESIGN

These drawings are to be read in conjunction with the building specification and consultant drawings.

All dimensions shown on drawings are in millimetres unless otherwise noted and should be verified on site before commencing building



footprint3D design | drafting | development

Christopher Fox 0437 194 437

chris.fox@.footprint3d.com

TRURO AND DISTRICT COMMUNITY ASSOCIATION

C/- POST OPFFICE TRURO SA 5356

TRURO OPEN-AIR COMMUNITY HUB

SITE PLAN EXISTING APRIL 2023

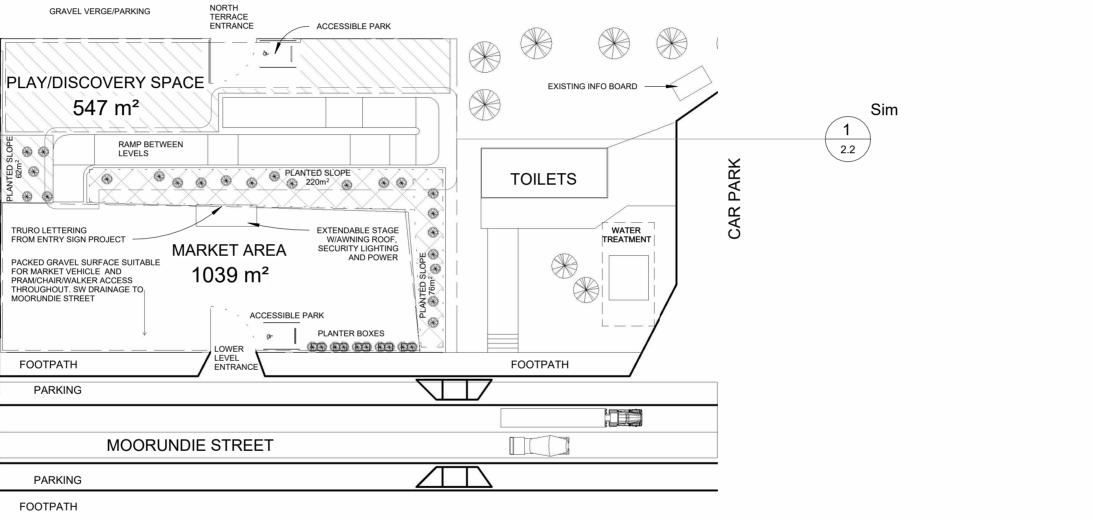
Date APRIL 2023

Scale 1:500

Status CONCEPT DESIGN

These drawings are to be read in conjunction with the building specification and consultant drawings.

All dimensions shown on drawings are in millimetres unless otherwise noted and should be verified on site before commencing building works.



GRAVEL VERGE/PARKING

footprint3D
design | drafting | development
Christopher Fox 0437 194 437

chris.fox@.footprint3d.com

TRURO AND DISTRICT COMMUNITY ASSOCIATION

C/- POST OPFFICE TRURO SA 5356

NORTH TERRACE

TRURO OPEN-AIR COMMUNITY HUB

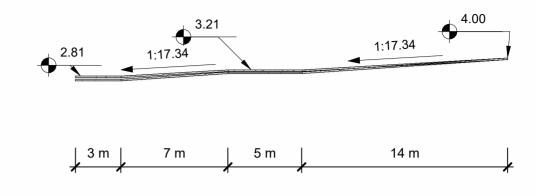
SITE PLAN PROPOSED

2.1

Date APRIL 2023

Scale 1 : 500 Status CONCEPT DESIGN These drawings are to be read in conjunction with the building specification and consultant drawings.

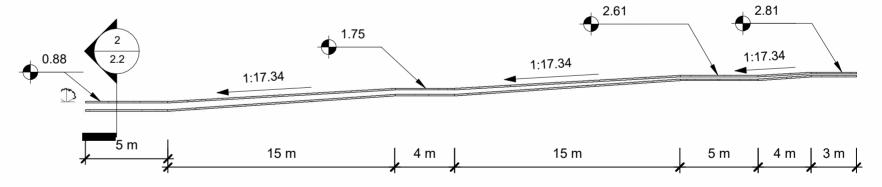
All dimensions shown on drawings are in millimetres unless otherwise noted and should be verified on site before commencing building works.



1 RAMP PLAN 1:500 4 RAMP UPPER 1:250

1:17.34 5 m 4 m

2 RAMP LOWER 1:250



3 RAMP MID 1:250

footprint3D
design | drafting | development

Christopher Fox 0437 194 437

chris.fox@.footprint3d.com

TRURO AND DISTRICT COMMUNITY ASSOCIATION
C/- POST OPFFICE
TRURO SA 5356

TRURO OPEN-AIR COMMUNITY HUB

RAMP GRADING PLAN AND SECTIONS

2.2

Date APRIL 2023 Scale As indicated

Status CONCEPT DESIGN

These drawings are to be read in conjunction with the building specification and consultant drawings.

All dimensions shown on drawings are in millimetres unless otherwise noted and should be verified on site before commencing building works.

21/04/2023 3:41

REVISIONS: No.